

Single and Two Speed Batch Freezer – Floor Model





Ice cream made easy! Carpigiani has enjoyed a reputation for superior quality; now it has also built a reputation for simplicity. Our fully automatic freezer with touchpad controls is simple to operate. A novice will achieve great results on the first try, yet the flexibility of the controls will satisfy even the most demanding expert. No other manufacturer offers this combination of quality and simplicity. In no time you will begin making great premium and gourmet ice cream, gelato, sorbet, water ice and much more.

## **Features Include:**

- Automatic operation with electronic consistency control
- Unique cylinder design results in faster production and smoother finished product
- Audible alarm signals when product is ready to extract
- Cam door latch provides quick interior access
- Maximum extraction results in minimal flavor overlap
- Built-in faucet with flex hose makes cleaning fast and easy
- "G" model recommended for low overrun gourmet products, including gelato, sorbets and frozen custard
- Our new Tru-2 provides the greatest flexibility in the industry to create the widest range of products



Carpigiani-USA manufactures a complete line of ice cream production equipment: Batch Freezers, Soft Serve Freezers, Yogurt Freezers, Slush Freezers, Milk Shake Machines, Whipped Topping Dispensers, Granita Machines, Frozen Custard Freezers, Mix Processing Equipment and Display Cabinets...

Something for everyone!

# **SPECIFICATIONS**

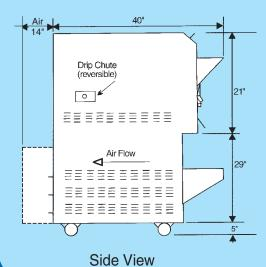






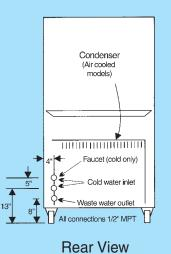


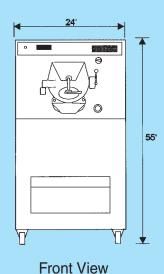




Electrical Inlet

Ą





Plan

View

| Cylinder Capacity (w/beater)    | 20 Qts               |
|---------------------------------|----------------------|
| Cylinder Refrig. Control System | Electronic           |
| Cylinder Type                   | Helicoidal Path      |
| Compressor Motor                | 3 H.P.               |
| Water Connections               | 1/2" MPT             |
| Condenser Cooling               |                      |
| Refrigerant Type                |                      |
| Frame Type                      |                      |
| Frame Construction              | Welded Steel         |
| Outer Panels                    | Stainless Steel      |
| Faucet with Flex Hose           | Standard             |
| Width                           | 24 inches (610 mm)   |
| Depth                           | 40 inches* (1016 mm) |
| Height (w/casters)              | 55 inches (1400 mm)  |
| 5" Casters                      | Standard             |

Models LB-502, 502G & 502G Tru-2 Description:

### LB-502

| Beater Drive Motor | 3 H.P.                  |
|--------------------|-------------------------|
| Beater Design      | Unibody w/Delrin Blades |
| * Water Cooled     | •                       |



# Model LB-502 (continued)

| illoud: LD ddL (continuou) |                   |
|----------------------------|-------------------|
| Net Weight                 | 635 lbs. (289 kg) |
| Gross Weight               | 693 lbs. (315 kg) |
| Single Phase, 60 Hz        | 208/230 V         |
| Max Breaker / Fuse size    | 40 Amps           |
| Running Amps               | 36 Amps           |
| Three Phase, 60 Hz         | 208/230 V         |
| Max Breaker / Fuse size    | 30 Amps           |
| Running Amps               | 23 Amps           |
| Number of Feeders          | 1                 |
| Nema #                     | L15-30            |

| Models LB-502G & 502G <i>Tru-2</i> |                               |  |
|------------------------------------|-------------------------------|--|
| Beater Drive Motor                 | 3.75 / 7.5 H.P.               |  |
| Beater Design                      | _Unibody w/Replaceable Blades |  |
| Net Weight                         | 693 lbs. (315 kg)             |  |
| Gross Weight                       | 770 lbs. (350 kg)             |  |
| Three Phase, 60 Hz                 | 208/230 V                     |  |
| Max Breaker / Fuse size _          | 40 Amps                       |  |
| Running Amps                       | 35 Amps                       |  |
| Number of Feeders                  | 1                             |  |
| Nema #                             | L15-30                        |  |



Distributed by: **GTI** Designs 35 Trade Zone Court Ronkonkoma, NY 11779 Tel: 800 896-4484 Fax: 631 981-3509 info@gtidesigns.com www.gtidesigns.com